

# Combi oven

# Project \_\_\_\_\_\_\_ Item \_\_\_\_\_ Quantity \_\_\_\_\_ FCSI section \_\_\_\_\_ Approval \_\_\_\_\_\_ Date \_\_\_\_\_

# Convotherm maxx pro easyTouch

20.10

20 Shelves GN 1/1

- Electric
- Injection/Spritzer
- Right-hinged door





# Key features

- Natural Smart Climate<sup>TM</sup> (ACS+) cooking methods: Steam, Combisteam, Convection
- Natural Smart Climate<sup>TM</sup> (ACS+) with extra functions:
  - Crisp&Tasty 5 moisture-removal settings
  - o BakePro 5 levels of traditional baking
  - HumidityPro 5 humidity settings
  - Controllable fan 5 speed settings
- easyTouch 10" TFT HiRes glass touch display (capacitive)
- ConvoClean+ fully automatic cleaning system with eco, regular and express modes – with optional single-dose dispensing
- HygieniCare
- WiFi and Ethernet interface (LAN)
- USB port integrated in the control panel
- TriColor indicator ring indicates the current operating status
- Steam generated by injecting water into the oven cavity
- LED lighting in the oven cavity
- Appliance door with double glazing, right-hinged

## Standard features

- Cooking methods:
  - Steam (30-130°C) with guaranteed steam saturation
  - Combi-steam (30-250 °C) with automatic moisture control
  - Convection (30-250 °C) with optimized heat transfer
- Operation of easyTouch user interface:
  - o 10" TFT HiRes glass touch display (capacitive)
  - o Smooth-action, quick-reacting scrolling function
- Climate Management
  - o Natural Smart Climate™ (ACS+), HumidityPro, Crisp&Tasty
- Quality Management
  - Airflow Management, BakePro, Multi-point core temperature probe, Preheat and cool down function
- Production Management
  - $\circ\quad$  Automatic cooking with Press&Go with up to 399 profiles
  - Integrated cookbook with 7 different categories
  - TrayTimer load management for different products at the same time (manual mode)
  - TrayView load management for automatic cooking of different products using Press&Go
  - Favorites management
  - HACCP data storage
  - USB port
  - ecoCooking energy-save function
  - LT cooking (low-temperature cooking) / Delta-T cooking
  - Cook&Hold cook and hold in one process
  - Auto Star
  - Regenerate+ flexible multi-mode rethermalization function with preselect

#### Standard features

- Cleaning Management:
  - o ConvoClean+: Fully automatic cleaning system
  - Quick access to individually created and saved cleaning profiles
  - o Cleaning Scheduler
  - FilterCare Interface
- HygieniCare:
  - o Hygienic Steam Function
  - Hygienic Handles
- SteamDisinfect
- Design:
  - Appliance door with safety latch, venting position, right-hand hinge and LEDs for cooking chamber lighting
  - Steam generated by injecting water into the cooking chamber
  - Adjustable appliance feet, from 100 mm to 125 mm
  - o Multi-point core temperature probe
  - Integrated recoil hand shower
  - Wheel-in rails with optimal shape and colour coding
  - Appliance status floor LED (green=finished, yellow=heating up, red=fault)
  - o Integral preheat bridge

IPX5 C€





# **Options**

### **Accessories**

# Convotherm maxx pro easyTouch

- 20.10
  - 20 Shelves GN 1/1
- Electric
- Injection/Spritzer
- Right-hinged door





# Key features

- $\,\bullet\,$  Natural Smart Climate  $^{\text{TM}}$  (ACS+) cooking methods: Steam, Combisteam, Convection
- Natural Smart Climate<sup>TM</sup> (ACS+) with extra functions:
  - Crisp&Tasty 5 moisture-removal settings
  - BakePro 5 levels of traditional baking
  - HumidityPro 5 humidity settings
  - Controllable fan 5 speed settings
- easyTouch 10" TFT HiRes glass touch display (capacitive)
- ConvoClean+ fully automatic cleaning system with eco, regular and express modes – with optional single-dose dispensing
- HygieniCare
- WiFi and Ethernet interface (LAN)
- USB port integrated in the control panel
- TriColor indicator ring indicates the current operating status
- Steam generated by injecting water into the oven cavity
- LED lighting in the oven cavity
- Appliance door with double glazing, right-hinged

# **Options**

- Disappearing door more space and greater safety at work (see separate datasheet)
- ConvoGrill with grease management function
- Steam and vapour removal built-in condensation module (on request)
- Marine version (see separate datasheet)
- Prison version
- Available in various voltages
- Sous-vide probe, external connection
- Core temperature probe, external connection

#### Accessories

- Production Management: KitchenConnect® (WiFi/LAN), network solution from Welbilt for updating and monitoring appliances from anywhere
- ConvoVent 4 condensation hood with grease filter
- ConvoVent 4+ condensation hood with grease and odour filter
- Signal tower external operating-state indicator
- Banquet system (optionally as a package or individually): Plate loading trolley, loading trolley, thermal cover
- Care products for the ConvoClean+ fully automatic cleaning system (multiple and single-measure dispensing)
- 3. Front foot: Stability and height compensation

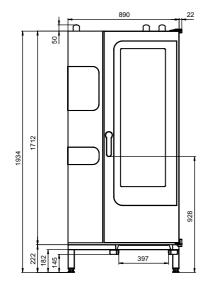


# **Dimensions**

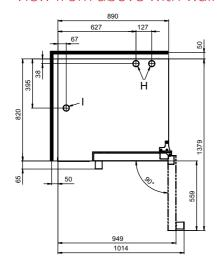
# Weights

# **Views**

# Front view



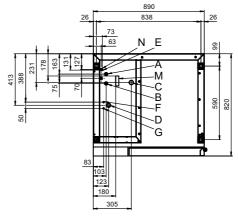
# View from above with wall clearances



# Installation instructions

Clearance from heat sources	min. 500 mm
Recommended clearance for service, left side of unit	f min. 500 mm

# Connection points



- A Water connection (for water injection)
- B Water connection (for cleaning, recoil hand shower)
- C Drain connection DN 50
- D Electrical connection
- E Equipotential bonding
- F Rinse-aid connection
- G Cleaning-agent connection
- H Air vent Ø 50 mm
- l Dry air intake Ø 50 mm
- M Safety overflow 80 x 25 mm
- N RJ45 Ethernet port

# Dimensions and weights

Dimensions including packaging Width x Height x Depth	1165 x 215	0 x 970 mm
Weight		
Empty weight without options* / ac	cessories	257 kg
Weight of packaging		40 kg
Safety clearances**		
Rear		50 mm
Right		50 mm
Left (see installation instructions)		50 mm
Top***		500 mm

- \* Weight of options 15 kg max.
- \*\* Required for functionality of appliance.
- \*\*\* Depends on type of air ventilation system and nature of ceiling.



# Loading

# **Electrical supply**

# Loading capacity

Max. number of food containers	
GN 1/1*	20
600 x 400** baking tray	17
Plates max. Ø 32 cm, Ring spacing 66 mm**	61
Plates max. Ø 32 cm, Ring spacing 80 mm**	50
Maximum loading weight	
GN 1/1 / 600 x 400	
Per combi oven	100 kg
Per shelf level	15 kg

- \* Matching loading trolley included as standard.
- $\ensuremath{^{**}}$  Matching loading trolley available as an accessory.

# Electrical supply

3N~ 400V 50/60Hz*	
Rated power consumption	38.9 kW
Rated current	56.2 A
Fuse rating	63 A
RCD (GFCI), single-phase frequency converter	Type A/B
Recommended conductor cross-section	5G16
3N~ 380V 60Hz	
Rated power consumption	35.1 kW
Rated current	53.3 A
Fuse rating	63 A
RCD (GFCI), single-phase frequency converter	Type A/B
Recommended conductor cross-section	5G16
3~ 230V 50/60Hz*	
Rated power consumption	38.2 kW
Rated current	96.0 A
Fuse rating	100 A
RCD (GFCI), single-phase frequency converter	Type A/B
Recommended conductor cross-section	4G35
3~ 200V 50/60Hz*	
Rated power consumption	38.2 kW
Rated current	110.4 A
Fuse rating	125 A
RCD (GFCI), single-phase frequency converter	Type A/B
Recommended conductor cross-section	4G50
3~ 400V 50/60Hz*	
Rated power consumption	38.9 kW
Rated current	56.2 A
Fuse rating	63 A
${\sf RCD}\ ({\sf GFCI}), three-phase\ frequency\ converter$	Type B
Recommended conductor cross-section	5G16

<sup>\*</sup> Connection to energy optimization system included as standard.



#### Water

# **Emissions**

#### Water connection

Water supply

Water supply 2 x G 3/4" fixed connection,

optionally including connecting pipe

(min. DN13 / 1/2")

150 - 600 kPa (1.5 - 6 bar) Flow pressure

Appliance drain

Drain version Open tank or channel/trough

(recommended) or fixed connection

DN 50 (min. internal Ø: 46 mm) Type

Slope for drain pipe min. 3.5% (2°)

# Water quality

Water-supply connection A\* for water injection

Drinking water, typically soft water General requirements

(install water treatment system if

Drinking water, typically hard water

necessary)

General hardness 4 - 7 °dh / 70 - 125 ppm / 7 - 13 °TH / 5 - 9 °e

Water-supply connection B\* for cleaning, recoil hand shower

General requirements

General hardness 4 - 20 °dh / 70 - 360 ppm /

7 - 35 °TH / 5 - 25 °e

Water-supply connections A, B\*

6.5 - 8.5 pH value Cl- (chloride) max. 60 mg/l Cl<sub>2</sub> (free chlorine) max. 0.2 mg/l SO<sub>4</sub><sup>2-</sup> (sulphate) max. 150 mg/l max. 0.1 mg/l Fe (iron) SiO<sub>2</sub> (silicate) max. 13 mg/l max. 0.2 mg/l NH<sub>2</sub>Cl (monochloramine) Temperature max. 40 °C Electrical conductivity min. 20 μS/cm

### Water consumption

Max. water flow rate	15 l/min
Ø Consumption for cooking**	12.2 l/h
Water-supply connections A, B	
Max. consumption	0.8 l/min
Ø Consumption for cooking	8.1 l/h
Water-supply connection A*	

<sup>\*</sup> Values for selecting the capacity of the water treatment system.

PLEASE NOTE: See diagram of connection points, page 2.

#### **Emissions**

Dissipated heat*	
Latent heat	6900 kJ/h / 1.92 kW
Sensible heat	8900 kJ/h / 2.47 kW
Waste water temperature	max. 80 °C
Noise during operation	max. 70 dBA

<sup>\*</sup> The dissipated heat values were measured as per DIN 18873-1 "Methods for measuring the energy use of equipment for commercial kitchens — Part 1".

The type and frequency of appliance usage are decisive for the specification of an air conditioning and ventilation system. These values can be higher than the values indicated for dissipated heat. Guide values can be found in the technical literature, e.g. in VDI 2052.

Please consult your specialized design engineer for planning an air conditioning and ventilation system.

<sup>\*</sup> See diagram of connection points, page 2.

<sup>\*\*</sup> Including water used for cooling the wastewater.



# **ACCESSORIES**

(Please refer to the Accessories brochure for detailed information)

# Condensation hood ConvoVent 4\*

Electrical supply	
Rated voltage	1N~ 200-240V 50/60Hz
Rated power consumption	130-260 W
Rated current	1.0-1.9 A
Fuse rating	2.5 A
Dimensions excluding packaging	
Width x Height x Depth	892 x 240 x 1086 mm
Weight excluding packaging	67 kg
Safety clearance above**	500 mm

<sup>\*</sup> Condensation hoods specially designed for stacking kits are available.

# Condensation hood ConvoVent 4+\*

Electrical supply	
Rated voltage	1N~ 200-240V 50/60Hz
Rated power consumption	130-260 W
Rated current	1.0-1.9 A
Fuse rating	2.5 A
Dimensions excluding packaging	
Width x Height x Depth	892 x 373 x 1086 mm
Weight excluding packaging	86 kg
Safety clearance above**	500 mm

<sup>\*</sup> Condensation hoods specially designed for stacking kits are available.

Please observe the following points:

- This document is to be used solely for planning purposes.
- Please refer to the Installation manual for further technical data and guidance on installation and positioning.



<sup>\*\*</sup> Depends on type of air ventilation system and nature of ceiling.

<sup>\*\*</sup> Depends on type of air ventilation system and nature of ceiling.